# **Glove Use – Practice Scenarios**

**Best Practice Recommendations** 



#### **Outline**

- Review some of the key points of glove use
- The following scenarios were developed to address common myths about glove use

Original date: June 2016

#### Glove do's

#### Do:

- Perform hand hygiene before accessing gloves
- Select proper fit and type of glove
- Change gloves:
  - o between clients
  - between procedures on the same client
  - after completing tasks prior to touching the environment
  - before leaving client environment unless handling grossly contaminated equipment

Original date: June 2016

- when holes or tears are noticed
- Discard disposable gloves after use



#### Glove dont's

#### Don't:

- use gloves to access clean supplies
- touch common items with dirty gloves (i.e., phones, computers, light switches, client charts/files)
- use alcohol-based hand rubs while wearing gloves
- reuse or wash single-use gloves
- wear artificial nails or long fingernails or jewellery that may snag, tear or puncture gloves

Original date: June 2016

Revised date: June 2020

use gloves as a substitute for hand hygiene

# Test your knowledge



Should this healthcare worker be wearing gloves to access clean supplies?

Yes

No

For more information contact <a href="mailto:ipcsurvstdadmin@ahs.ca">ipcsurvstdadmin@ahs.ca</a> © 2020 Alberta Health Services

Original date: June 2016 Revised date: June 2020



Gloves should not be worn - clean supplies and linen should be accessed with clean hands, not gloved hands.



Original date: June 2016



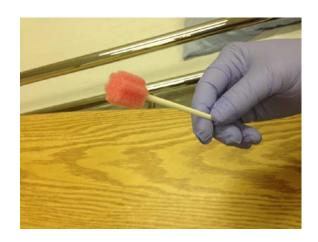
Gloves should not be worn - clean supplies and linen should be accessed with clean hands, not gloved hands.




Original date: June 2016









Change gloves between tasks on the same patient and/or between patients. Remove gloves after removing waste from the room and perform hand hygiene before starting a clean task such as making a bed.

True

**False** 

For more information contact ipcsurvstdadmin@ahs.ca © 2020 Alberta Health Services

Original date: June 2016 Revised date: June 2020



- There is a risk of contamination from one body site to another. Always change gloves and remember hand hygiene!
- Always remove gloves after a dirty task, perform hand hygiene, and then continue with a clean task.



Original date: June 2016



- There is a risk of contamination from one body site to another. Always change gloves and remember hand hygiene!
- Always remove gloves after a dirty task, perform hand hygiene, and then continue with a clean task.



Original date: June 2016





Wearing gloves everywhere protects staff from infection.

<u>True</u> <u>False</u>



 Contaminated gloves or hands transfer bacteria/germs onto the devices. Wearing soiled gloves while using a computer or while drinking coffee puts you and others at risk of infection.



Original date: June 2016



 Contaminated gloves or hands transfer bacteria/germs onto the devices. Wearing soiled gloves while using a computer or while drinking coffee puts you and others at risk of infection.



Original date: June 2016

#### **Nails**

If gloves are worn, it is okay to have long nails or nail enhancements.

<u>True</u>

<u>False</u>



Original date: June 2016 Revised date: June 2020



 Artificial nails, nail enhancements (including gel and acrylic nails) and nail tips that exceed six (6) mm or 0.25 inches may tear the glove and trap germs.

Hand Hygiene Policy PS-02



Original date: June 2016

 Artificial nails, nail enhancements (including gel and acrylic nails) and nail tips that exceed six (6) mm or 0.25 inches may tear the glove and trap germs.

Hand Hygiene Policy PS-02



Original date: June 2016



## **Jewelry**

This staff member must remove the rings with stones.

True

**False** 



 Rings with stones should not be worn as the stones may tear the gloves. If powdered gloves are worn, the powder will get imbedded around the stones.



Original date: June 2016

 Rings with stones should not be worn as the stones may tear the gloves. If powdered gloves are worn, the powder will get imbedded around the stones.



Original date: June 2016


## **Glove selection**

If double gloves are worn, the outside glove protects the inside glove and hand hygiene is not required.

Original date: June 2016

Revised date: June 2020

<u>True</u> <u>False</u>



 Double gloving is used only in specific circumstances for protection of the healthcare provider. ALWAYS perform hand hygiene after removing gloves.



Original date: June 2016

 Double gloving is used only in specific circumstances for protection of the healthcare provider. ALWAYS perform hand hygiene after removing gloves.



Original date: June 2016

### **Glove Selection**

#### Choose gloves based on:

- point-of-care risk assessment
- b. signature on entry to room
- c. glove selection algorithm
- d. all of the above

© 2020 Alberta Health Services





## **Glove Selection**

- All of the responses are correct
- Point-of-care risk assessment, signage on entrance to a room (e.g., Contact Precautions) and the Glove Selection Algorithm (Refer to Appendix A of BPR) are tools to guide glove selection



Original date: June 2016



## Questions?

 If you have any questions or comments regarding the information in this Best Practices Recommendation, please contact <u>ipcsurvstdadmin@ahs.ca</u>

Original date: June 2016